



The Elan E Line yachts offer the most

enhanced standard

in their class.

The 2019 Elan E Line yachts now come with the most enhanced standard package on the market; with highperformance sailing solutions as prominent as comfortcentered features:

- Premium brands included (Harken, Selden, Spinlock, Gottifredi Maffioli)
- Through-deck Furlex
- Composite steering wheels
- Retractable cleats
- T-mainsheet system
- High-quality framed teak technique
- Removable cockpit table
- Natural oak veneer with solid wood finish furniture
- DAME design award-winning control panel
- 2-blade saildrive composite folding propeller
- Retractable carbon-fibre bowsprit
- Hot water system
- Shades and blinds in cockpit
- Choice of Volvo or Yanmar engine
- Split backstay with mechanical tensioner (hydraulic tensioner as option)
- Larger steering platforms with grabrails
- Tapered keel-stepped mast





interior

The pure joy of sailing does not have to stop while moored. The Elan E3's bright and airy interior makes no compromises when it comes to onboard comfort and cruising leisure. With a big, social saloon area with standing headroom, a well-equipped galley, and comfortable cabins, the crew will enjoy every minute on this crossover yacht.

The conveniently placed natural oak-veneered furniture offers abundant storage and practical solutions for enjoyable life aboard for your family or friends. The E3 is truly an exciting sailing yacht, especially because it will probably be among the first back to the mooring to secure the best space!









interior

After sailing there is plenty of space below deck for the crew. The Elan E4's wide beam offers a comfortable two-cabin layout, from the bright, social saloon to the well-equipped galley or the generous head compartment. The spacious nav station on starboard will offer plenty of space for planning regatta tactics or finding the next mooring. The L-shaped galley on portside is well-equipped and functional, with ample storage solutions.

The threecabin layout offers another aft cabin, accommodating two more crew, but without any compromise to their comfort.









interior

Below deck the new Elan E5 offers a three-cabin layout with the option of one or two heads. The saloon features a spacious and modern design with an innovative flip-up navigation table transforming into a settee or a berth.

The Elan E5 offers a carefully designed interior with plenty of natural light as well as optional ambient LED strips. The furniture is made of solid natural oak parts and natural oak veneer.





Quality built with

safety

as our number one concern.

The chined hull and laminated bulkheads make the Elan an extremely safe vessel. The hull volume allows for strategically located fresh water tanks, fuel tanks, battery banks mounted lower and at the center of the boat. This lowers the center of gravity, which combined with a well-planned sail plan provides a fast, stable and safe boat when sailing. The construction of the boat with the main bulkheads laminated to the hull and powerful structure provides a tight, stronger boat and thus more safety at sea.

Elan's innovations and world's firsts

1984	2003		2009		2013	
Elan 31S: first boat feat: spoiler transom	first seri producti technolo	on in VAIL	feat. ch	rst in class ines and rudders	E320: firsin class vidouble w	with
-0	O	O		O		0
1998		2004		2012		2016
Elan 333: first in class feat: wheel instead of tiller		Deck Saloon: first in class		i494: first boat under fifty feet with galley forward		GT5: first forty- foot boat with galley forward and 180° panoramic

Awards











coachroof windows

ELAN GT5

ELAN E4



Elan E4

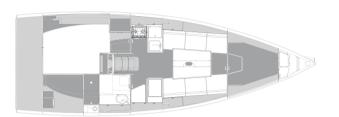
Elan E5

Standard

3 cabins, 1 head

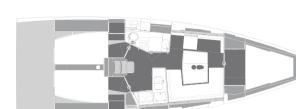
Standard

2 cabins, 1 head



Standard

2 cabins, 1 head



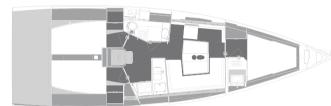
Option 1

3 cabins, 1 head









Technical specifications

Elan E3

Length overall	9.25 m 30'4" ft
Hull lenght	9.25 m 30'4" ft
Length at waterline	8.71 m 28'7" ft
Beam	3.22 m 10'7" ft
Draft (standard) Draft (option)	2.15 m 7'1" ft 1.90 m 6'3" ft / 1.50m 4'11" ft
Light displacement (mlcc)	3,986 kg 8,78 lbs
Ballast	895 kg 1973 lbs
Water capacity	140 liters 36.1 US gal
Fuel capacity	45 liters 11.0 US gal
Engine (standard)	13 kW / 18 HP Volvo Penta // 10 kW / 14 HP Yanmar
Boat design category CE	A
Design	Humphreys Yachts Design & Elan Design Team

Elan E4

Elan E5

10.60 m 34'9'' ft	11.96 m 39'3" ft
10.60 m 34'9" ft	11.96 m 39'3" ft
10.10 m 33'1" ft	11.26 m 36'11" ft
3.50 m 11'6" ft	3.87 m 12'8" ft
2.15 m 7'1" ft 1.70 m 5'7" ft / 2.35m 7'8" ft	2.40 m 7'10" ft 2.20 m 7'3" ft / 2.40 m 7'10" ft (composit) / 1.95 m 6'4" ft
5.132 kg 11,3 lbs	7.767 kg 17,1 lbs
1.385 kg 3053 lbs	2.700 kg 5,9 lbs
185 liters 48 US gal	277 liters 73 US gal
75 liters 19 US gal	132 liters 34 US gal
22 kW / 30 HP Volvo Penta // 21 kW / 29 HP Yanmar	28 kW / 38 HP Volvo Penta
A	A
Humphreys Yachts Design & Elan Design Team	Humphreys Yachts Design & Elan Design Team

Standard



T-shaped



rudders







hull



VAIL hull



Retractable

carbon

gennaker pole



Optional

Deck

infusion



Cockpit

boxes



Carbon rig

Performance Option

All measurements are approximate. This brochure is not contractual. The yachts depicted usually include extras not included in the standard package. Materials may be substituted or updated after this brochure production, and colors may appear differently on printed matter. (January 2019)



uncompromising in every sense since 1949